Insights from Agricultural and Forestry GHG Offset

Studies

Bruce A. McCarl Regents Professor of Agricultural Economics Texas A&M University, College Station TX

This work benefited from support largely from EPA but with contributions from USDA and DOE.

Presented at the EPRI Workshop on Terrestrial Carbon Sequestration, Alexandria VA, October 19-21, 2004

This is based on a chapter in a forthcoming book by McCarl, B.A., M.-K. Kim, H.-C. Lee, B.C. Murray, R.D. Sands, and U.A. Schneider entitled "Insights from Agricultural and Forestry GHG Offset Studies that Might Influence IAM Modeling," that will appear in the book Integrated Assessment of Human Induced Climate Change, edited by Michael Schlesinger, Haroon Kheshgi; Joel Smith; Francisco de la Chesnaye; John Reilly, Tom Wilson and Charlie Kolstad, 2004. That book arises out of the Energy Modeling Forum activities that are partially supported by EPRI.

Insights from Agricultural and Forestry GHG Offset Studies

1 Introduction

The agricultural and forestry (AF) sectors exhibit critical dependence upon spatially varying resource and climatic conditions that influence potential climate change mitigation activities. For example in the US, just to name a few cases, some areas present conditions favorable to production of southern pine, while others allow production of redwoods and douglas fir. Furthermore, some of the country is simply not suitable for forest production. Similarly, in agriculture, the US has areas where citrus and cotton can be grown and other areas where barley and wheat are more suitable. This diversity across the landscape causes differential production alterations and greenhouse gas mitigation potential.

It is difficult within a nationally aggregated, integrated assessment model of a large country or the globe to fully reflect the sub-national geographic production possibilities that influence AF response. Regionally specific shifts in land use and agricultural/forest production would be expected to characterize AF response in the face of climate change altered temperature precipitation regimes as well as in association with mitigation (i.e. carbon price) incentives. This paper draws upon findings regarding climate change mitigation possibilities that arise from a body of US based AF sectoral studies that incorporate sub-national production detail.

2 Types of insights to be discussed

A number of studies have been done within the agricultural and forestry sectors regarding the competitiveness of alternative agriculture and forestry based GHG mitigation strategies under different market conditions and time. Such studies reveal insights that may be of value to the electrical power generating community.

The basic nature of the insights to be discussed will arise from studies of the portfolio share of various mitigation alternatives in a static and dynamic sense, the effect on production of traditional sector goods, the incidence of co-benefits, regional heterogeneity, and fungibility. The fundamental sources that these findings arise out are the dissertations by Schneider (2000), Lee (2002), and Kim (2004) plus follow-up work under various EPA, USDA and DOE sponsored projects. Not all the studies were redone to yield one consistent set of data. Thus we indicate to readers that the data will be in some places based on runs with varying prices per metric ton of carbon while others are done based on a price per metric ton of carbon dioxide. In addition, readers should note that the results arise across various generations of the models involved.

2.1 Mitigation Portfolio – Composition

The fundamental data on which the first set of insights are based involves the relationship found in an AF sectoral study between the quantity of GHG offsets and the offset price (Figure 1). AF offsets are produced by employment of multiple GHG mitigation alternatives that in turn are broadly characterized into 6 major categories as will be defined below. Such data were first developed in the thesis by Schneider (2000) and later published in the article by McCarl and Schneider (2001). The concept was subsequently generalized for a multi-period case in Lee's (2002) thesis and associated presentations (Lee et al (2005), McCarl et al (2005)) to a portrayal of the net present value (NPV) of the GHG offset as it arises over time. Namely, following the conceptual approach discussed in Richards (1997), the time dependent contributions generated by a multi-period model of sectoral response are weighted back to the present using a 4% discount rate. A graph of such results appears in figure 1 and summarizes dynamic

results from the FASOMGHG (Lee (2002), Adams et al (1996)) model. In that figure, the tons of offsets are converted using 100 year global warming potentials to a carbon equivalent basis. The broad classes of GHG mitigation alternatives that appear are:

- Afforestation-- the GHG offsets that arise due to establishment of new forest on agricultural crop and pasture lands.
- Biomass -- the GHG offsets that arise from substitution of agriculturally produced commodities for fossil fuel energy. The substitution occurs principally in the form of replacement of coal by switch grass and poplar for fueling electricity generation that also considers the potential substitution of crop or cellulosic based ethanol for gasoline (See Schneider and McCarl (2003) for details).
- CH4 and N2O -- the GHG offset generated in terms of methane and nitrous oxide through alterations in a number of agricultural management alternatives including the management of livestock manure, livestock enteric fermentation, rice production, and nitrogen fertilizer usage (McCarl and Schneider (2000) discuss the full set of alternatives) with the majority arising from livestock and fertilizer alterations.
- Forest Management -- the GHG offset generated by altering management of existing forest principally through adoption of longer rotations or use of more intensive practices that promote growth.
- Crop Management FF -- the GHG gas offset generated by altering agricultural management practices so as to conserve on fossil fuel use within crop and livestock management.
- Soil Sequestration -- the GHG gas offset generated by altering agricultural tillage practices and by altering land use from cropping to pasture or grasslands.

Now let us turn our attention to some of the insights generating through such analyses.

As can be seen from figure 1 the AF sectors are potentially multidimensional sources of offsets. The four biggest classes of contributions arise from agricultural soil current sequestration, management of existing forest, biofuels and afforestation. The non-CO2 strategies and the offsets arising dies to alterations in agricultural fossil fuel usage patterns make smaller but still sizable contributions. This shows agriculture and forestry can play a role considerably beyond the off discussed sequestration role and leads to **Insight 1 – The agricultural and forestry potential greenhouse gas mitigation portfolio is diverse and composed of a number of alternatives.**

2.2 Mitigation portfolio – price dependency

As can also be seen in figure 1, the importance of the various portfolio elements depend upon the magnitude of the offset price. In particular, at low levels of offset prices, the cost effective strategies are agricultural soil sequestration and alterations in existing forest management which produce offsets as a byproduct along with traditional sectoral production. However, when the offset prices become higher, then biofuel production and afforestation take over. The reason for the shift involves basic economics. At low prices, the GHG mitigation strategies employed continue to produce traditional agricultural and forestry commodities while also enhancing GHG offset production. Such strategies yield relatively lower per acre offset rates. At higher prices, the biofuels and afforestation strategies take over producing larger amounts of offsets per unit of land but diverting production from traditional commodities. For example, using data from West and Post (2002), agricultural soil sequestration and biofuel generate offsets in excess of one ton per acre but require giving up traditional production. This leads to

<u>Insight 2 – The most cost effective elements in the portfolio depend on the</u> magnitude of the greenhouse gas offset (carbon) price.

2.3 Mitigation portfolio – dynamics

While the above results show what happens in a static or net present value sense, it is also important to examine how offsets arise over time. In particular, biological phenomena underlying some of the agricultural and forestry GHG mitigation alternatives (largely the sequestration ones) introduce particular characteristics that influence their potential dynamic contribution. Namely, the GHG offset potential of forest management, afforestation and soil sequestration exhibit what has been discussed under the topics of the permanence issue in the international GHG mitigation dialogue (see discussion in Marland et al (2001), Kim (2004) or McCarl (2005)). In particular, these strategies add carbon to the ecosystem and ecosystems have limited capacity exhibiting what has been often called saturation. Namely, carbon may accumulate in the ecosystem under a particular management régime until array of carbon accumulation that this array of carbon decomposition and at that point sequestration ceases. West and Post (2002) argue this happens in 15 to 20 years when changing agricultural tillage while Birdsey (1996) shows carbon will cease accumulating in an undisturbed southern pine plantation after about eighty years. Under either circumstance, this generally implies these are limited duration strategies. On the other hand, biofuel and emission control strategies do not exhibit such phenomena.

Such characteristics are manifest in the dynamic results presented in figure 2 that are drawn from Lee (2002) and subsequent papers (Lee et al (2005), McCarl et al (2005)). These results show the cumulative contribution by strategies as they arise over time for three different offset prices. Here we see that generally the sequestration strategies rise up quickly but that accumulation stops after 30 to 40 years and may even diminish over the longer run (the short time for forest occurs because harvest disturbances begin). However, the emission and biofuel strategies continue to exhibit larger and larger cumulative offsets. Further, at high prices the biofuel strategy dominates. This leads to the collective observation that in the near-term and at low prices the sequestration strategies are employed whereas in the longer term and at higher prices one relies more on the emission control and biofuels strategies. This leads to <u>Insight 3 --</u> <u>The cost-effectiveness and desirability of strategies varies with time largely due to be limited life involved with some sequestration strategies.</u>

2.4 Mitigation portfolio – competitiveness of strategies

It is common in the AF GHG mitigation related literature to find treatments that address only single strategies (i.e. the Lal et al.(1998) book on cropland based agricultural soil current sequestration). Such treatments frequently deal with the strategy in isolation and state some kind of a total potential GHG offset quantity. However this may be biased. Figure 3 presents such a result drawn from the work of Schneider (2000) and McCarl and Schneider (2001). Two types of biases can be discussed.

First, when the potential estimate does not consider resource availability or economics it may overstate substantially the degree of reliance on the strategy at alternative prices. Consider the data in figure 3 where the vertical line to the far right is a US wide potential estimate based on data in the Lal et al(1998) book (technical potential) whereas the monotonically increasing line to the left arises from an economic model that examines strategies at various prices when agricultural soil sequestration is the only available strategy (economic potential). These data show showing that as higher offset prices are paid that the technical potential is approached but never attained and thus indicates that the physical estimate of potential can substantially overstate the economic estimate. Second, the third and left most line that initially rises then falls involves portrays the quantity of the soil sequestration offset generated by the GHG mitigation strategy when other strategies are also available for use(competitive potential). The falling part shows the influence of resource competition since agricultural soil carbon sequestration, biofuels and afforestation all share common resources (in this case principally the land base).

Across both these bias cases we see single strategy consideration clearly overstates the role of the individual strategy and understates the contribution of the total portfolio. Such findings also occurred during the recent EMF Non-CO2 study where consideration of non-CO2 mitigation strategies were found to substantially increase total mitigation potential. This argues that if possible in integrated assessment a wide portfolio responsible of AF and other responses should be considered and leads to <u>Insight 4</u> – <u>Omitting consideration of select strategies can overstate the importance of the</u> **remaining strategies**

The data in figure 3 also show that one should not rely on purely technical or even localized strategy by strategy evaluations of GHG mitigation possibilities. Factors such as the competition for resources, as well as market forces and other economic considerations may, when considered, make substantial changes in the basic nature of the mitigation supply curve. This implies, for example, that it may be valuable to do a more comprehensive non-CO2 study to generate better data on which integrated assessment can rely as those that were used in the recently completed EMF study were largely based on regional case by case studies of individual strategies and leads to **Insight 5** --

<u>Appraisals of the importance of strategies should depend on economic consideration</u> <u>of resource substitution possibilities, costs, economies of scale up and local</u> <u>suitability.</u>

2.5 Mitigation portfolio – dynamics and economy wide role

The implication of insights 5 and 6 is that it is not appropriate to examine the potential of AF GHG mitigation alternatives in isolation. Rather, the AF alternatives should be examined in a full economy context. However we do note that in a number of meetings we have attended, people have argued due to the permanence problems of AF sequestration activities that they need not be further considered. We disagree with this and chose to undertake a preliminary investigation on the dynamic role of agriculture and forestry GHG mitigation in a total economy context. This work was reported in Sands and McCarl (2003) with the principal results appearing in figure 4. In that figure, while the contribution of AF mitigation diminishes over time, as energy industry capability increases, we nevertheless found the FA contribution to be quite important in the nearterm constituting initially more than 50% of potential mitigation then in diminishing share pass investments in energy sector and mitigation and technological developments in carbon capture and storage emerge. This indicates the desirability of future dynamic studies of the potential relevance of agricultural and forestry GHG mitigation alternatives perhaps in part on data coming from extensions of the work discussed herein and leads to Insight 6 -- While agricultural and forestry activities may not have unlimited duration, they may be very important in the world that requires time and technological investment to achieve a position where low-cost greenhouse got gas upsets may be developed.

2.6 Mitigation portfolio -- regional composition

Now we turn our attention to regional issues. Figure 5 portrays the major regional GHG mitigation activity choices across the set of US regions used in the FASOM model (Adams et al (1996)). These data show that across the landscape different strategies are pursued and leads to **Insight 7: The agricultural and forestry GHG mitigation**

portfolio varies across space with different regions employing different strategies depending on resource endowments and opportunity costs.

In particular if one looks at the data one finds that agricultural activities dominate in major agricultural regions like the Cornbelt and that forestry activities dominate in important forestry regions like the Southeast. This underlines the importance of depicting subnational areas in obtaining a reasonable set of GHG mitigation responses for incorporation in an integrated assessment model.

2.7 Mitigation activities -- effects on traditional production

Another area of potential insights involves the interrelationship between the employment of GHG mitigation alternatives and the volume of traditional sectoral production. Figures 5 and 6 portray the relationship between total production indices and offset prices over time.

On the agricultural side, these data show competition between traditional crop production and GHG offset production. In particular, the data in figure 5 shows that as the offset price gets larger then agricultural crop production generally decreases. This occurs because of resource substitution. Namely, as prices get larger more and more land is diverted from traditional agricultural crops to biofuels and afforestation. While not portrayed here, an index of total livestock production also shows declines although to a smaller extent. This leads to **Insight 8 -- Employment of agricultural mitigation activities generally involves reductions in production of traditional agricultural products. Commodity prices also increase as production falls.**

On the forestry side the story becomes somewhat more complex as shown in figure 6. There one sees short term substitution but longer-term complementarity. In the short term, when carbon prices rise one finds that rotation lengths get longer and harvesting is held off reducing forest product supply. Afforestation is also occurring.

Subsequently, in the longer run, both forest carbon and timber volume are accumulating and harvesting begins to occur. Such harvesting activity takes into account diminishing sequestration rates and the fact that some carbon will retained post-harvest in lumber and other products. This leads to **Insight 9: Employment of forestry mitigation activities generally involves short run substitution with traditional production but a longer run complementary relationship arises.**

2.8 Mitigation and co-benefits

A number of agricultural mitigation activities not only generate emission reductions or sequestration gains, but also exhibit environmental and economic by product effects. Such effects are generally called co-benefits. Such co-benefits arise in several arenas. For example Schneider (2000) and Plantinga and Wu (2003) show substantial aggregate reductions in erosion when GHG mitigation strategies were employed. Schneider (2000) shows reductions in phosphorus and nitrogen runoff. In turn, Pattanayak et al (2004) show this leads to improvements in regional water quality. Others indicate such actions affect species diversity and hunting opportunities (Matthews, O'Connor, and Plantinga (2002), Plantinga and Wu (2003)).

Economics effects have also been shown in terms of increases in producer income and decreases in governmental income support (Callaway and McCarl(1996), McCarl and Schneider(2001)). This occurs since the availability of profitable GHG mitigation alternatives expands producer opportunities to sell goods and in turn income. On the other hand, findings indicate a worsening of the foreign trade balance, foreign interest welfare and domestic consumers' welfare. This leads to <u>Insight 10: Implementation of</u> forestry and agricultural mitigation activities leads to co-benefits.

One should also be careful with co-benefits consideration as for example generation of GHG offsets in agriculture when society is operating under a fixed amount of total net allowable emissions implies that additional emissions can occur in the energy sector. When this allows more coal-fired generation there may be health and other effects due to particulate emissions of NOX and SOX (see discussion in Burtraw et al (2003) and Elbakidze and McCarl (2004)).

2.9 Fungibility

Different prices for lots of the same commodity at the same location are common in AF and other markets. Generally these arise because commodities are not perfect substitutes (as is commonly called fungibility) with prices differentiated by a market defined system of commodity grades. Such grades reflect differential use values on behalf of commodity consumers depending on commodity quality characteristics coupled with the production costs of achieving different commodity quality characteristics. For example, in plywood markets there are different prices for a sheet of plywood depending upon the quality of the surface finish (smoothness, freedom from knots etc) while in the corn market there are differential prices per bushel depending upon the moisture content, and the incidence of foreign matter/broken kernels in the bushel at hand.

It is virtually certain that grading standards will occur in a GHG offset credits market. In a GHG market, the grading standards would reflect different characteristics that are important to the purchaser including a number of concepts that have arisen in the IPCC dialogue

- Permanence
- ✤ Additionality
- ✤ Leakage
- ✤ Uncertainty
- Heat trapping ability of different gases involved (as commonly called global warming potential or GWP).

In all likelihood grading standards will differentiate based on the characteristics listed above between a certified offset price and the price for potential offsets from a number of sources. Likely sources of differentiated potential offsets are sequestration offsets, carbon dioxide emission offsets, nitrous oxide emission offsets and methane offsets. Across the literature a number of estimates have arisen that indicate these factors can significantly reduce the amount of claimable AF mitigation offsets. Comments on each are made below

<u>Permanence</u> -- The total quantity of potentially creditable GHG offsets generated by landbased, particularly sequestration, projects cannot be guaranteed to be permanent because of potential reversal of the practices that generated the potential offsets and the incidence of potential uncontrollable events that would lead to release of the sequestered GHGs. The permanence concern embodies a number of different concepts including:

- ◆ The likelihood that some sequestered carbon might be emitted in the future.
- ◆ The fact that differential annual amounts of GHG mitigation may arise over time.
- ✤ Leasing and contract terms.

McCarl(2005) derives a formula for a permanence related discount that depends on duration of offset and cost to maintain the offset and derives results indicating that as much as a 50% discount in the sale price relative to a pure emission.

<u>Additionality</u> -- The IPCC discussions reflect a desire to credit GHG offsets only if they would not have occurred under the normal course of business (commonly called business as usual). The main additionality issues, given a proposed project, are

- How much of the potential GHG offsets created by a project would have occurred in the absence of the program? and
- How much should the potential offsets created by the project be reduced to account for the activity that would have occurred in the absence of the program? Or equivalently How much should the potential offsets be discounted to account for the non additional portion so they are creditable offsets?

Kim (2004) derives estimates in the case of a Texas rice conversion showing as much as a 25% additionality discount due to business as usual rice acreage declines.

<u>Leakage</u> -- Market forces coupled with less than global coverage by a GHG regulatory program can cause net GHG emission reductions within one region to be offset by increased emissions in other regions. The main leakage issues are

- How much leakage does a GHG project stimulate? and
- How much should the potential offsets created by the project be reduced to account for the leakage stimulated? Or equivalently How much should the potential project created assets be reduced to account for the leakage so they are creditable offsets?

Murray et al (2004) examine leakage potential from forest carbon sequestration projects in the U.S. They find that leakage potential varies widely - from 10 to 90 percent of direct project carbon sequestration benefits can be offset by leakage. For instance, a Pacific Northwest policy development (forest harvest cessation for species – "spotted owl" preservation) that is very similar to a forest preservation project that disallowed logging in some forests was found have a very high leakage potential as it just led to a shifting of logging to forests that were not covered by the policy.

<u>Uncertainty</u> -- Land-use based production of GHG offsets will be subject to production and sampling uncertainty. Production uncertainty arises in much the same fashion as it does for any other agricultural or forestry commodity. Year-to-year weather variations along with the uncertain incidence of fire, diseases and pests coupled with many other factors will cause this uncertainty. Yields of crops commonly vary by 10% or more of their average value. Uncertainty also arises due to sampling issues. The main uncertainty issues given a proposed offset are

- ✤ What is the magnitude of the uncertainty?
- Will uncertainty based discounts arise that reflect the potential liability that a buyer would incur if found to have a net emissions in excess of mandated emission limits?
- ✤ Can the uncertainty be reduced?
- How much should the potential offsets created by the project be reduced to account for the uncertainty about the total volume generated? Or equivalently

How much should the potential project created assets be reduced to account for the uncertainty so they are creditable offsets?

Kim (2004) derive estimates in the case of a Texas rice showing as much as a 10% discount due to uncertainty in regional 5 year accumulation rates.

2.9.1 Fungibility related insights

The fungibility discussion raises some issues relevant to those in the electric power industry. Namely potential discount factors are important and empirical studies have shown that discounts vary across different kinds of strategies in different locations in the country. This leads to **Insight 11 greenhouse gas offsets from agricultural and forestry activities may not be perfect substitutes for offsets from other sources.** In addition, we should note that empirical studies have shown that when discounts are considered the portfolio composition changes. For example McCarl et al (2001) looked at the effect of permanence related sequestration discounts on portfolio share using a static AF sector model. In that study a 50% discount was applied to the price paid for agricultural soil carbon sequestration relative to tat paid for non sequestration arising from forest management and afforestation. Their results (Figure 8) show a portfolio composition shift with less sequestration and more biofuels leading to **Insight 12: The consideration of fungibility or grading standards based discounts shifts the portfolio of ''best'' mitigation strategies**.

3 Concluding Comments

A number of results from agriculture and forestry sectoral specific studies contribute insights and may be useful in the future formulation of electric industry consideration of greenhouse gas mitigation possibilities. I hope that the discussion above adequately explains these insights.

4 References

- Adams, D.M., R.J. Alig, J.M. Callaway, B.A. McCarl and S.M. Winnett, *The Forest and Agricultural Sector Optimization Model (FASOM): Model Description*, USDA Forest Service Report PNW-RP-495, 1996.
- Birdsey, R.A. "Carbon Storage for Major Forest Types and Regions in the Conterminous United States." Chapter 1 in Sampson, R. Neil and Dwight Hair (eds.), Forests and Global Change, Vol. 2: Forest Management Opportunities for Mitigating Carbon Emissions, Washington, DC, American Forests, 1996.
- Burtraw, D., A. Krupnick, K. Palmer, A. Paul, M. Toma, C. Bloyd. "Ancillary Benefits of Reduced Air Pollution in the US from Moderate Greenhouse Gas Mitigation Policies in the Electricity Sector." *Journal of Environmental Economics and Management.* 45, Pp. 650-673. 2003.
- Callaway, J.M., and B.A. McCarl, "The Economic Consequences of Substituting Carbon Payments for Crop Subsidies in US Agriculture," *Environmental and Resource Economics*, 7, 15-43, 1996.
- Elbakidze, L., and B.A. McCarl, "Should We Consider the Co-Benefits of Agricultural GHG Offsets," *Choices*, forthcoming, 2004.
- Gillig, D., B.A. McCarl, and R.D. Sands, "Integrating Agricultural and Forestry GHG Mitigation Response into General Economy Frameworks: Developing a Family of Response Functions," *Mitigation and Adaptation Strategies for Global Change*, forthcoming, 2004.
- Kim, M. Economic Investigation of Discount Factors for Agricultural Greenhouse Gas Emission Offsets. PhD Dissertation, Department of Agricultural Economics, Texas A&M University, College Station, TX, 2004.
- Lal, R., J.M. Kimble, R.F. Follett, and C.V. Cole. The Potential of U.S. Cropland to Sequester Carbon and Mitigate the Greenhouse Effect. Pp128. Chelsea, MI: Sleeping Bear Press Inc., 1998.
- Lee, H-C., B.A. McCarl, D. Gillig, and B.C. Murray, "U.S. Agriculture and Forestry based Greenhouse Gas Emission Mitigation: An Economic Exploration of Time Dependent Effects," in *Rural Lands, Agriculture and Climate beyond 2015:* Usage and Management Responses, F. Brouwer and B.A. McCarl (eds), Kluwer Press, 2005.
- Marland, G., K. Fruit, and R. Sedjo. 2001. "Accounting for sequestered carbon: the question of permanence." *Environmental Science and Policy* 4, pg. 259-268.
- Matthews, S., O'Connor, R., and A., J., Plantinga. "Quantifying the Impacts on Biodiversity of Policies for Carbon Sequestration in Forests." *Ecological Economics.* 40(1): 71-87. 2002.
- McCarl, B.A. "Chapters on Permanence, Leakage, Uncertainty and Additionality in GHG Projects," in *Terrestrial GHG Quantification and Accounting*, Editor G.A. Smith, Book being developed by Environmental Defense, 2005.

- McCarl, B.A. and U.A. Schneider, "Agriculture's Role in a Greenhouse Gas Emission Mitigation World: an Economic Perspective." *Review of Agricultural Economics*, 22(1), 134-159. 2000
- McCarl, B.A., and U.A. Schneider, "The Cost of GHG Mitigation in U. S. Agriculture and Forestry," *Science*, Volume 294 (21 Dec), 2481-2482, 2001.
- McCarl, B.A., D. Gillig, H-C. Lee, M.M. El-Halwagi, X. Qin, and G. Cornforth, "Economic Exploration of Biofuel based Greenhouse Gas Emission Mitigation," in Agriculture as a Producer and Consumer of Energy, Edited by K. Collins and J. Outlaw, forthcoming, 2004.
- McCarl, B.A., B.C. Murray, and U.A. Schneider, "Jointly Estimating Carbon Sequestration Supply from Forests and Agriculture," Paper presented at Western Economics Association Meetings, San Francisco, July 5-8, 2001.
- Murray, B.C., B.A. McCarl, and H-C. Lee, "Estimating Leakage From Forest Carbon Sequestration Programs," *Land Economics*, 80(1), 109-124, 2004.
- Pattanayak, S.K., B.A. McCarl, A.J. Sommer, B.C. Murray, T. Bondelid, D. Gillig, and B. de Angelo, "Water Quality Co-effects of Greenhouse Gas Mitigation in US Agriculture," *Climatic Change*, forthcoming, 2004.
- Plantinga A. J., and J. Wu, "Co-Benefits from Carbon Sequestration in Forests: Evaluating Reductions in Agricultural Externalities from and Afforestation Policy in Wisconsin". *Land Economics*, 79(1), 74-85, 2003.
- Richards, K.R., 1997. "The time value of carbon in bottom-up studies". *Critical Reviews in Environmental Science and Technology* 27, S279–292. 385.
- Sands, R.D., B.A. McCarl, and D. Gillig, "Assessment of Terrestrial Carbon Sequestration Options within a United States Market for Greenhouse Gas Emissions Reductions," Presented at the Second Conference on Carbon Sequestration, Alexandria, VA, May 7, 2003.
- Schneider, U., "Agricultural Sector Analysis on Greenhouse Gas Emission Mitigation in the United States." Unpublished Ph.D. Dissertation, Department of Agricultural Economics, Texas A&M University, 2000.
- Schneider, U.A., and B.A. McCarl, "Economic Potential of Biomass Based Fuels for Greenhouse Gas Emission Mitigation," *Environmental and Resource Economics*, 24(4), 291-312, 2003.
- West, T.O., and W.M. Post. "Soil Organic Carbon Sequestration Rates by Tillage and Crop Rotation: A Global Data Analysis", *Soil Science Society of America Journal* 66:1930-1946 (2002).

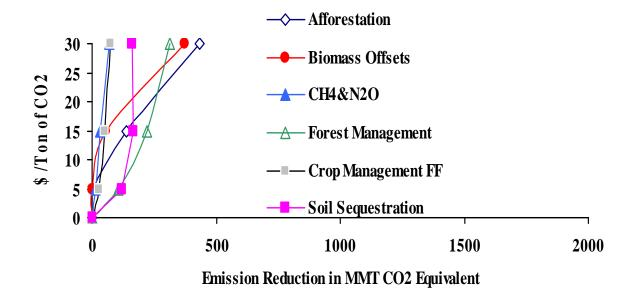
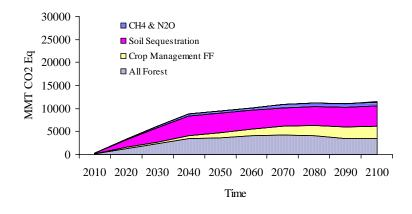
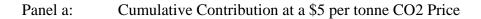
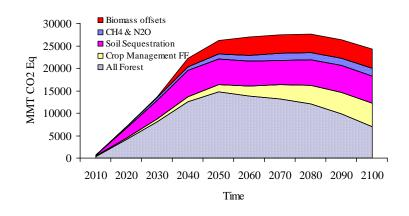
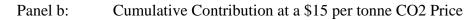


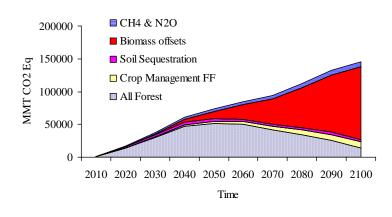
Figure 1: NPV Porfiolio of Mitigation Strategies











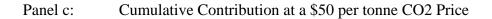


Figure 2: Dynamic Porfiolio of Mitigation Strategies

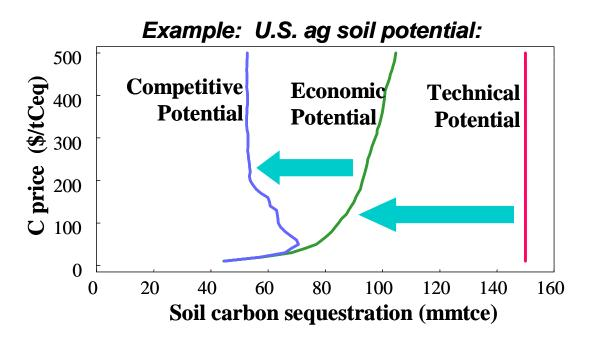


Figure 3: Estimates of soil carbon sequestration potential under varying assumptions

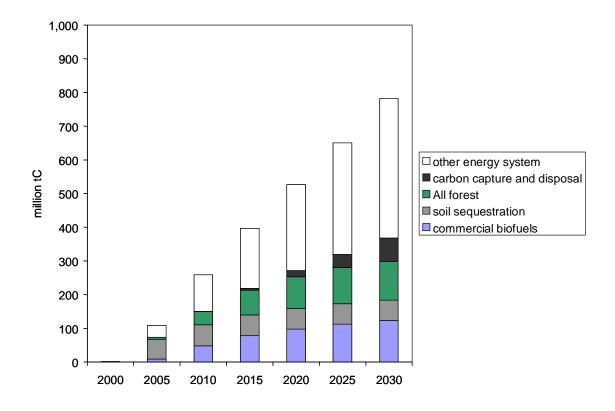


Figure 4: Economy wide dynamic portfolio of Mitigation Strategies

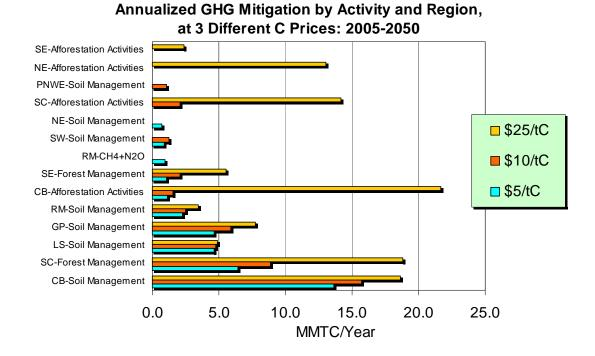


Figure 5: Regional NPV portfolio of Mitigation Strategies

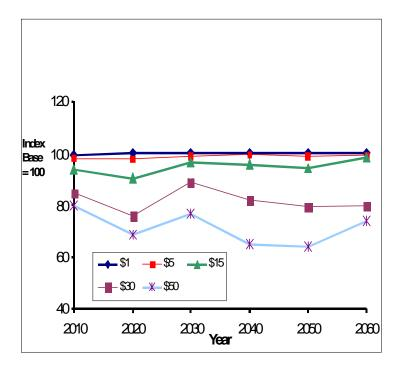


Figure 6: Agricultural crop production as carbon prices increase

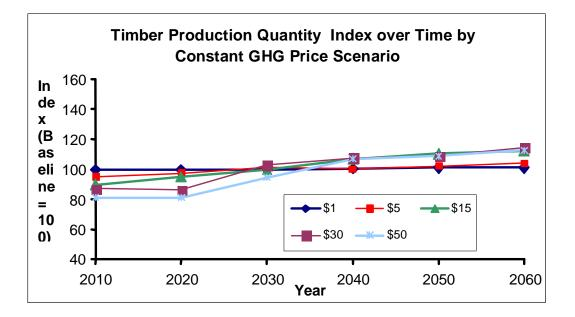


Figure 6: Dynamic Timber production pattern as carbon prices increase

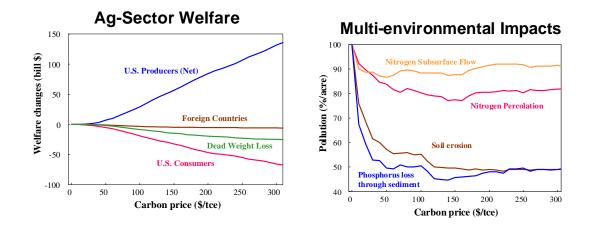


Figure 7: Co-benefit account changes as carbon prices increase

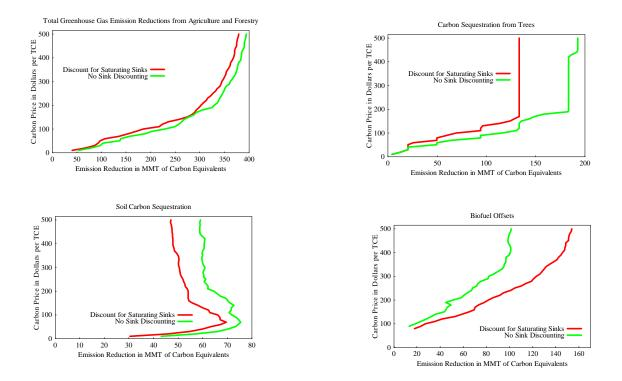


Figure 8: Effects of permanence discounting on portfolio share